

Background/Theory

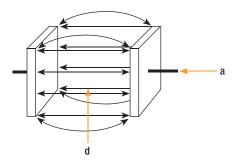
Electrical conductivity is an inherent property of most materials, and ranges from extremely conductive materials such as metals to non-conductive materials like plastic or glass. In between the two extremes are aqueous solutions, such as sea water and plating baths. In metals, the electrical current is carried by electrons while in water it is carried by charged ions. In both cases, the conductivity is determined by the number of charge carriers, how fast they move, and how much charge each one carries. Thus for most water solutions, the higher the concentration of dissolved salts, which will lead to more ions, the higher the conductivity. This effect continues until the solution gets too crowded, restricting the freedom of the ions to move and the conductivity may actually decrease with increasing concentration. This can result in two different concentrations of a salt having the same conductivity.

Conductance is defined as the reciprocal of resistance and is measured in Siemens (S), which was formerly referred to as mhos. Conductivity is an inherent property of any given solution and is derived from conductance by the geometry of the measuring cell. A measurement results in the conductance of the sample and it is converted to conductivity. This is done by measuring the cell constant (K) for each setup using a solution of known conductivity.

Cell conductance X Cell constant (K) = Conductivity

The Cell constant is related to the physical characteristics of the measuring cell. K is defined for 2 flat parallel measuring electrodes as the electrode separation distance (d) divided by the electrode area (a). In practice, the measured cell constant value is entered into the meter and the conversion from conductance to conductivity is done automatically.

 $K = d/A = 1 cm^{-1}$



Temperature

Temperature can have a substantial effect on conductivity. Raising the temperature makes water less viscous, and the ions can move faster. Because the ions are of different sizes, and carry different amounts of water with them as they move, the temperature effect is different for each ion. Typically the conductivity varies by 1-3 % per degree C.

Storage

Conductivity cells require minimal storage compared to other electrodes. They can be stored in deioinzed water in-between measurements. For storage overnight or longer, conductivity cells should be rinsed thoroughly in deionized water and stored dry.

Maintenance

Conductivity cells should be cleaned periodically to maintain maximum performance. If they become contaminated they should be cleaned. Refer to user guides for specific instructions for different electrode materials.

Contaminant	Cleaning Solution
Water soluble contaminants	Deionized water
Lubricants and oils	Warm water and liquid detergent or ethanol or acetone
Lime or hydroxide	10 % acetic acid or 10 % hydrochloric acid

Calibration

Cell constants at time of manufacture are listed on many conductivity cells. Calibration is essential since the cell constant can vary by 10 % or more from the nominal value and they do change over time. Once calibrated, they do not change quickly and do not require frequent calibration like a pH electrode. It is important to calibrate 25 °C or know the value of your calibration standard at different temperatures. Thermo Scientific Orion conductivity standards have tables for actual values at different temperatures.

Benefits of Thermo Scientific Orion 2-Electrode Cells and 4-Electrode Cells

2-Licenode Cens and 4-Licenode Cens					
2-Electrode Cell Benefits	4- Electrode Cell Benefits				
Available in glass, allows use in most samples	All have durable epoxy bodies				
Best for ultra pure water measurements	No error from cable resistance, allowing for longer cable lengths				
Multiple cell materials available, graphite, platinum or stainless steel	Minimum effect on accuracy from electrode polarization and contamination				
Different cells designed to measure multiple specific ranges	Wide measurement range				
Option for flow cell or flow-thru design	Unaffected by deposits on cell surface				



Conductivity Cells

Thermo Scientific Orion Conductivity Cell Families

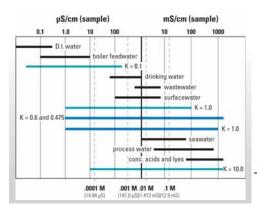
A wide range of conductivity cells are available for every application. These conductivity cells feature built-in temperature compensation; high, standard, and low conductivity measuring ranges; cell constants from 0.1 to 10 cm⁻¹ and a variety of probe materials including epoxy/ graphite, glass/platinum, and stainless steel.

DuraProbe™ 4-Electrode **Conductivity Cells**

DuraProbe 4-electrode cells provide the highest accuracy for demanding laboratory or field applications. The 4-electrode design compensates for electrode fouling, cable and connector resistance, polarization errors, and fringe field interference errors. The epoxy/graphite cell material is extremely durable and chemically resistant. DuraProbe conductivity cells are ideal for high and standard conductivity samples and difficult samples such as wastewater, runoff water, and mud.

2-Electrode Conductivity Cells

The 2-electrode cells are able to measure low, standard, and high conductivity samples, depending on the cell constant. Cells with a 0.1 cm⁻¹ cell constant are ideal for low ionic strength solutions, deionized water, and ultra pure water. Glass/platinum cells are the best for chemically reactive conductivity samples, since the cell material is highly chemical resistant.



Rugged **DuraProbe** 4-electrode conductivity cell





Reliable

DuraProbe

4-electrode

pure water

2-electrode

conductivity

cell for ultra-

013005MD A 013010MD A 013020MD A 013025MD A 013005A F 013010A F 013005D B

- Widest conductivity range
- For lab and field applications
- Rugged epoxy/ graphite body
- Cable lengths from 1.5 to 10 meters

- 013605MD A 013610MD A 013610 F
- Wide conductivity range
- For lab and field applications
- Rugged epoxy/ graphite

- 013016MD A 013016A F 013016D B
- Low conductivity range
- For ultra pure water applications
- detachable glass flow cell

Cell Selection **Sample Conductivity Range**

- Conventional 2-Electrode Cells
- **Conventional 4-Electrode Cells**





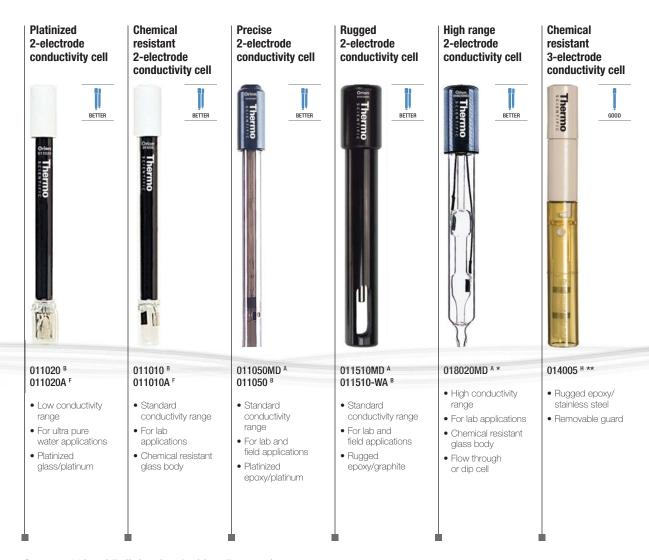




Key Information

- A MiniDIN connector (Star) B 8 Pin DIN connector (A+ Series)
- F 8 Pin Waterproof DIN connector (A Series)
- H BNC and 2.5 mm Phono Jack connector (Russell)
- *Conductivity cell does not have temperature compensation
- **3-Electrode Conductivity Cell

Thermo Scientific Orion Conductivity Cell Families



See page 104 for a full offering of conductivity cell accessories









Key Information

A MiniDIN connector (Star) B 8 Pin DIN connector (A+ Series)

F 8 Pin Waterproof DIN connector (A Series)

H BNC and 2.5 mm Phono Jack connector (Russell)

*Conductivity cell does not have temperature compensation

**3-Electrode Conductivity Cell



Thermo Scientific Orion Conductivity Cell Selection Guide

4-Electrode Conductivity Cells

·								
Cat. No.	Cable Length	Meter Compatibility	Measurement Range	Application	Approximate Cell Constant	Cell Material	Dimensions	Min/Max Immersion
013005MD A	1.5 m		1 μS/cm to 200 mS/cm	Lab and field		Epoxy/ graphite	Dia - 15 mm Length - 120 mm	35/NA mm
013010MD A	3 m	Star Series						
013020MD A	6 m	Star Series						
013025MD A	10 m							
013605MD A	1.5 m	Star Series	10 μS/cm to 200 mS/cm	Lab and field	0.55 cm ⁻¹	Epoxy/ graphite	Dia - 12 mm Length - 120 mm	35/NA mm
013610MD A	3 m							
013005A F	1.5 m	1230, 555A, 550A, 550, 162A, 162, 142, 136S, 135A, 131S,130A, 128 150 Aplus, 125 Aplus	1 μS/cm to 200 mS/cm	Lab and field	0.475 cm ⁻¹	Epoxy/ graphite	Dia - 15 mm Length - 120 mm	35/NA mm
013010A F	3 m							
013005D B	1.5 m							
013610 F	3 m	555A, 550A, 162A, 136S, 135A, 131S, 130A	10 μS/cm to 200 mS/cm	Lab and field	0.55 cm ⁻¹	Epoxy/ graphite	Dia - 12 mm Length - 120 mm	35/NA mm

3-Electrode Conductivity Cells

Cat. No.	Cable Length	Meter Compatibility	Measurement Range	Application	Approximate Cell Constant	Cell Material	Dimensions	Min/Max Immersion
014005 H**	1 m	RL060C Russell	0 μS/cm to 200 μS/cm	Field	1.0 cm ⁻¹	Epoxy/steel	Dia - 13 mm Length - 120 mm	25/120 mm

2-Electrode Conductivity Cells

Cat. No.	Cable Length	Meter Compatibility	Measurement Range	Application	Approximate Cell Constant	Cell Material	Dimensions	Min/Max Immersion
013016MD A	1.5 m	Star Series		Boiler feed water, ultra-pure water Includes flow cell	0.1 cm ⁻¹	Steel, V4A	Dia - 13 mm Length - 120 mm Flow cell volume - 8-12 mL	35/110 mm
013016A F	1 m	555A, 550A, 162A, 136S, 135A, 131S, 130A	0.01 µS/cm to					
013016D ^B	1 m	150Aplus, 145Aplus, 125Aplus, 115Aplus, 105Aplus	300 µS/cm					
011510MD A	3 m	Star Series						
011510-WA ^B	3 m	150Aplus, 145Aplus, 125Aplus, 115Aplus, 105Aplus	10 µS/cm to 200 mS/cm	Lab and Field	1.0 cm ⁻¹	Epoxy/ graphite	Dia - 18 mm Length - 134 mm	35/NA mm
018020MD ^A	1.5 m	Star Series	10 μS/cm to 2000 mS/cm	High electrolyte concentrations, acids, lyes, industrial process water, sea water	10 cm ⁻¹	Glass/ platinum, platinized	Dia - 16 mm Length - 115 mm	55/110 mm
011050MD A	1.5 m	Star Series	1 µS/cm to	Lab and		Ероху/	Dia - 12 mm	
011050 B	1 m	150Aplus, 145Aplus, 125Aplus, 115Aplus, 05Aplus	20 mS/cm	Field	1.0 cm ⁻¹	platinum, platinized	Length - 120 mm	20/90 mm
011020 B	1 m	150Aplus, 145Aplus, 125Aplus, 115Aplus, 05Aplus	0.1 µS/cm to	Boiler feed water, ultra-	0.1 cm ⁻¹	Glass/ platinum,	Tip dia - 17 mm Tip length - 22 mm	25/120 mm
011020A F	1 m	555A, 550A, 162A, 136S, 135A, 131S, 130A	100 µS/cm	pure water	O. I GIII	platinized	Dia - 13 mm Length - 120 mm	20/12011111
011010 в	1 m	150Aplus, 145Aplus, 125Aplus, 115Aplus, 05Aplus	1 μS/cm to	Lab	1.0 cm ⁻¹	Glass/ platinum, platinized	Dia - 13 mm Length - 120 mm	25/120 mm
011010A F	1 m	555A, 550A, 162A, 136S, 135A, 131S, 130A	200 mS/cm					









Key Information

- A MiniDIN connector (Star) B 8 Pin DIN connector (A+ Series)
- F 8 Pin Waterproof DIN connector (A Series)
- H BNC and 2.5 mm Phono Jack connector (Russell)
- *Conductivity cell does not have temperature compensation
- **3-Electrode Conductivity Cell



Thermo Scientific Orion Conductivity Standards and Accessories



Cat. No.	Description
011008	100 µS/cm conductivity/TDS standard, 5 x 60 mL
01100910	147 µS/cm conductivity standard, 10 pouches
011007	1413 µS/cm conductivity/TDS standard, 5 x 60 mL
01100710	1413 µS/cm conductivity/TDS standard, 10 pouches
011006	12.9 mS/cm conductivity/TDS standard, 5 x 60 mL
01100610	12.9 mS/cm conductivity/TDS standard, 10 pouches
011005	111.9 mS/cm conductivity standard, 5 x 60 mL
01100510	111.9 mS/cm conductivity standard, 10 pouches
990106	0.1 M KCl conductivity standard, 475 mL
011001	Conditioning solution for 011050, 011050A, and 011050MD conductivity cells
1010001	Conductivity calibration resistor kit for Orion Star and Orion Star A Series conductivity meters, MiniDIN
013017	Replacement flow cell for 013016A, 013016D, and 013016MD
080045	Stainless steel and plastic protective probe guard (for 013005MD, 013010MD, 013025MD, 013005A, 013010A, 013030A, 013060A, 013005D, 013010D)
081045	Plastic protective probe guard (for 013005MD, 013010MD, 013025MD, 013005A, 013010A, 013030A, 013060A, 013005D, 013010D)
090044	5 electrode holder (4 X 12 mm and 1 X 15 mm) to be used with 090043 electrode swing arm and 15 mm conductivity cells

Visit the WAI Online Library on www.thermoscientific.com/water for the most up-to-date MSDS and Certificate of Analysis files for Orion solutions.

